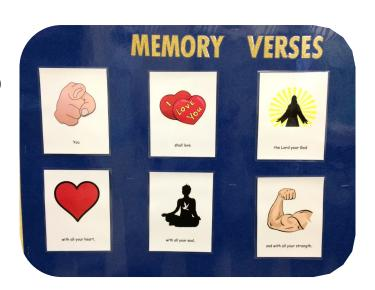
Memory Verses - Year 1, Quarter 2 Toddler

SUPPLIES NEEDED


You will need the following:

- 1 Posterboard (Sticker Letters optional)
- 4 Sheets of Cardstock (8.5" x 11") http://amzn.com/B006P1EQIA
- 18 Clear Velcro dots http://amzn.com/B001ASD850
- 4 3 mil Laminating Films
 http://amazon.com/dp/B009SOVRYM



DIRECTIONS

- Print pages 2-4 on regular printer paper and give them to the parents for them to work on the memory verses at home with their child.
- Print pages 5-8 one-sided on cardstock. Cut out and laminate.
- Use a marker, or use sticker letters to write/put "Memory Verses" across the top of the posterboard. If you have access to a large laminator, laminate the posterboard.
- Use clear Velcro dots to attach the memory verses to the posterboard.
- During class, work on one memory verse per month.
 Put the pictures on the floor and allow the children to take turns putting the pictures on in the correct order as the say the verse.





Toddler Memory Verses

Year 1, Quarter 2

April - Exodus 14:14



The Lord



will fight



for you;



you need only



to be still.

Toddler Memory Verses

Year 1, Quarter 2

May - Deuteronomy 6:5







shall love



the Lord your God



with all your heart,



with all your soul,



and with all your strength.



Toddler Memory Verses

Year 1, Quarter 2

June - Joshua 1:9



Be strong and courageous...



for the Lord Your God



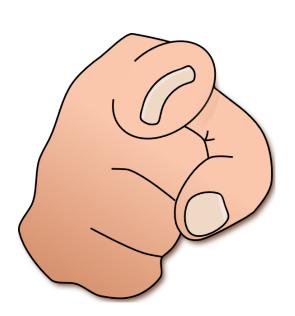
will be with you




wherever you go.




The Lord



for you;




will fight



you need only








You



shall love



the Lord your God



with all your heart,



with all your soul,




and with all your strength.



Be strong and courageous.





for the Lord Your God

will be with you

Exodus 14:14



Deuteronomy 6:5

wherever you go.

Joshua 1:9